

## Douglas County Criminal Justice Statistics - 3/13/20

### Douglas County Correctional Facility - updated each Friday

Current population 176

#### Population by gender, race, and ethnicity

Male 152 86%  
Female 24 14%

Asian 1 1%  
Black 42 24%  
Native American 6 3%  
White 127 72%

Hispanic 8 5%  
Non-Hispanic 156 95%

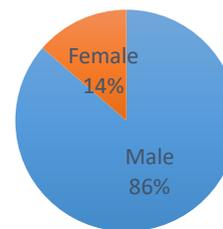
#### Population by county of residence

Douglas County residents 107 62%  
Not Douglas County residents 65 38%

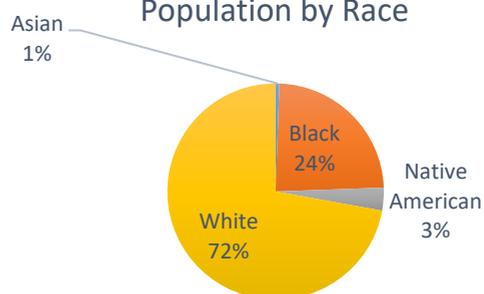
#### Population housed out-of-county, by gender

Total 25  
Male 21 84%  
Female 4 16%

Population by Gender



Population by Race



### Criminal Justice Services - updated on the first day of each month

#### Pretrial Release

An alternative to incarceration program established in 2016. Information is available at: <http://dgcoks.org/pretrialrelease>.

Total served since 2016 875

Current population 124

#### Population by gender

Male 94 76%  
Female 30 24%

#### Population by race and ethnicity

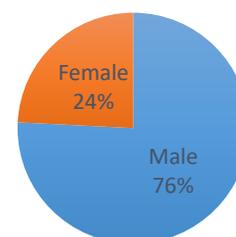
Asian 2 2%  
Black 22 18%  
Native American 5 4%  
White 95 77%

Hispanic 5 4%  
Non-Hispanic 119 96%

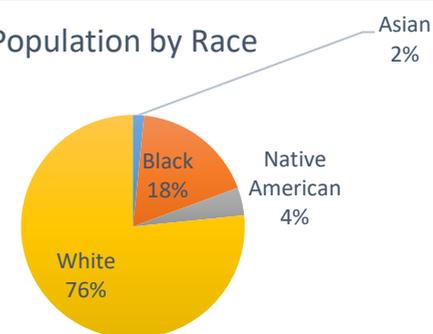
	February	Last 4 Months
Total seen at first appearance	61	282
Total eligible for pretrial program	31	137
Total approved	26	102
Percent of eligible approved (concurrency)	84%	74%

Monitoring closed successfully	27	79
New charge (monitoring suspended)	1	7
Failure to appear (monitoring suspended)	8	23
Failure to comply (additional conditions added by the court)	2	8

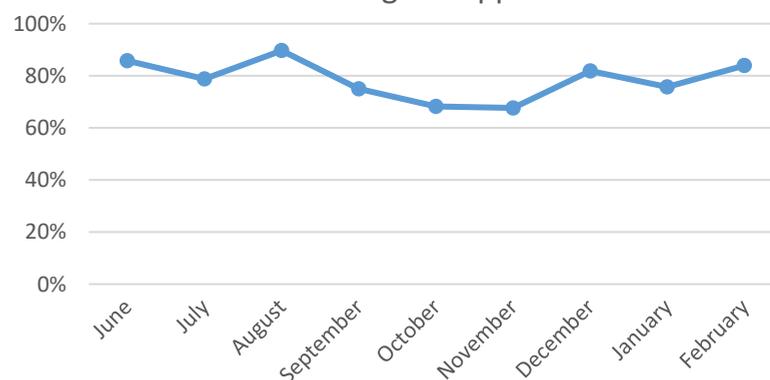
Population by Gender



Population by Race



Percent of Eligible Approved



### House Arrest

In operation since October 2017, the house arrest program allows approved individuals to serve a sentence out of custody and within the community. Information is available at: <http://dgcoks.org/housearrest>.

Current population 51

#### Population by adult status

Adult 40 78%  
 Juvenile 11 22%

#### Population by gender and race

Male 39 81%  
 Female 9 19%

Asian 0 0%  
 Black 12 25%  
 Native American 4 8%  
 White 32 67%

#### Population by court jurisdiction

Municipal Court 21 44%  
 District Court 27 56%

	February	Last 4 Months
Successfully completed	12	42
Closed due to non-compliance	3	12
Total completed	15	54
Percent successfully completed	80%	78%

### Behavioral Health Court

A special court docket for people with complex behavioral health and substance abuse needs who want to participate and have been resistant to treatment. Established in 2017. Information at: <http://dgcoks.org/bhcourt>.

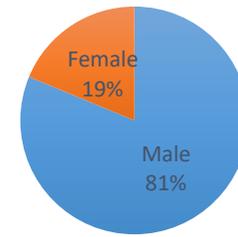
Successful graduates 20  
 Terminated in the last month 1  
 Currently in program 18

### Drug Court

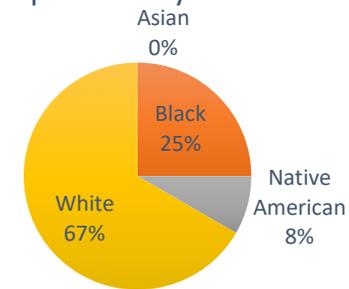
Drug Court seeks to reduce recidivism of individuals with a substance use disorder. Information at: <https://www.douglascountyks.org/depts/district-attorney/douglas-county-drug-court-information>

Current participants 2

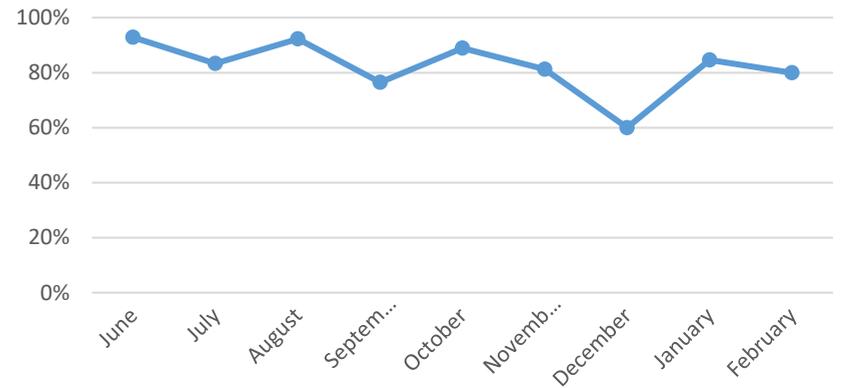
Population by Gender



Population by Race



Percent Successfully Completed



## District Attorney's Office - updated on the first day of the month

### Women's Diversion Project

The Women's Substance Use Disorder Prosecutor-Led Diversion and Treatment Program was established in 2018. <http://dgcoks.org/specialdiversion>

Successful graduates 5  
 Currently in program 3